













# Sentinel Dual









4 kVA 5-10 kVA/kW



8-10 kVA/kW







Hot swap

# **HIGHLIGHTS**

- Power factor 1 kW = kVA\*
- Parallelable up to 3 unit
- Simplified installation
- Operating mode selection
- High quality output voltage
- High battery reliability

Sentinel Dual is the best solution for powering mission critical applications and electro-medical devices requiring maximum power reliability.

Flexibility of installation and use (digital display, user-replaceable battery set), as well as the many communication options available, makes the Sentinel Dual suitable for many different applications from IT to security. Up to 3 Sentinel Dual can be operated in parallel in either capacity or N+1 redundant configuration offering increased reliability for critical system. The Sentinel Dual can be installed as Tower (floor standing) or Rack, ideal for network and server rack applications. The Sentinel Dual range is available in 4 kVA and 5-6-8-10 kVA/kW models with on-line double conversion technology (VFI): the load is powered continuously by the inverter

which supplies a sinusoidal voltage, filtered and stabilised in terms of voltage, form and frequency. In addition, the input and output filters significantly increase the load's immunity to mains disturbances and lightning

Technology and performance: selectable Eco Mode and Smart Active Mode functions. Diagnostics: Standard digital display, RS232 and USB interfaces with PowerShield3 software downloadable, communications slot for connectivity accessories.

### Simplified installation

· Can be installed on the floor (tower version) or in rack mount cabinets (rack version). The display panel can be rotated (using the key supplied).







- Low noise (<45 dBA): can be installed in any environment thanks to its high frequency switching inverter and PWM load-dependent digitally controlled fan
- External bypass option for maintenance with interruption-free switching
- Operation guaranteed up to 40°C (the components are designed for high temperatures and are thus subject to less stress at normal temperatures)
- Built-in IEC output sockets with thermal protection.

### Operating mode selection

Functions can be programmed via software or manually via the front display panel.

- On line: efficiency up to 95%
- Eco Mode: to increase efficiency (up to to 98%), allows for the selection of Line Interactive technology (VI) to power low priority loads from the mains supply
- Smart Active: the UPS automatically decides upon the operating mode (VI or VFI) based on the quality of the mains power supply
- **Emergency**: the UPS can be selected to function only when the mains power supply fails (emergency only mode).
- Frequency converter operation (50 or 60 Hz).

### High quality output voltage

- Even with non-linear loads (IT loads with a crest factor of up to 3:1)
- · High short circuit current on bypass
- High overload capacity: 150% by inverter (even with mains failure)
- Filtered, stabilised and reliable voltage (double conversion on-line technology (VFI compliant with EN62040-3), with filters for the suppression of atmospheric disturbances.
- Power factor correction: UPS input power factor close to 1 and sinusoidal current uptake.

### High battery reliability

- Automatic and manual battery test
- Reduced ripple component (detrimental to the batteries) using a low ripple current discharge (LCRD) system
- Batteries are user replaceable without switching off equipment and without interruption to the load (Hot Swap)
- Unlimited extendible runtime using matching Battery Boxes
- The batteries do not cut in during mains failures of <20 ms (high hold up time) or when the input supply is between 184 V to 276 V.

### **Emergency function**

This configuration ensures the operation of those emergency systems that require continuous, reliable and long-lasting power supply in the event of a mains power failure, such as emergency lighting, fire detection/ extinguishing systems and alarms. When the mains power supply fails, the inverter begins powering the loads with a progressive startup (Soft Start) in order to prevent overload.

### **Battery optimisation**

The wide input voltage range and a high holdup time minimise battery usage and increase efficiency and battery life; for smaller power breaks, energy is drawn from a group of appropriately-sized capacitors.

### **Runtime expandability**

Optional battery extension packs can be connected to increase UPS runtime. In addition the Sentinel Dual range includes ER versions with no internal batteries and more powerful battery chargers for longer runtimes.

### **EnergyShare**

10 A configurable IEC output sockets allow for runtime optimisation by programming the switching off of low priority loads on mains failure; alternatively, emergency loads that are normally not powered when mains is present can be activated.

### Other features

- Selectable output voltage (220-230-240 V)
- Dual input supplies configuration (SDU 10000 DI and SDU 10000 DI ER)
- Auto-restart when mains power is restored (programmable via software)
- Bypass on: when the machine is switched off, it automatically goes into bypass and battery charge mode
- · Minimum load switch-off
- · Low battery warning
- · Start-up delay
- Total microprocessor and DSP control
- Automatic bypass without interruption
- Use of custom power modules
- Status, measurements and alarms available on standard backlit display
- UPS digital updating (flash memory upgradeable)
- Output sockets protected with resettable thermal switch
- Back-feed protection standard: to prevent energy from being fed back to the network
- · Manual switching to bypass.

### **Advanced communications**

- Advanced multi-platform communications for all operating systems and network environments: PowerShield<sup>3</sup> monitoring and shutdown software for Windows operating systems 10, 8, 7, Hyper-V, 2019, 2016, 2012, and previous versions, Mac OS X, Linux, VMWare ESXi, Citrix XenServer and other Unix operating systems
- Plug and play function
- USB port
- · RS232 serial port
- Slot for installation of communications boards.

### **Unity Power Factor\***

- More power delivered
- More real output power (W)

### 2-YEAR WARRANTY

# **BATTERY BOX**

# BB SDU 096V A5 / SDU 096V M4 BB SDU 180V A3 / BB SDU 240V A3 Dimensions (mm) BB SDU 180V B1 BB SDU 240V B1

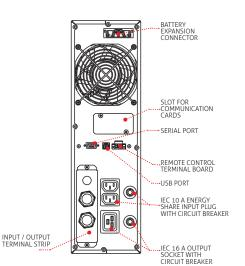
## **OPTIONS**

SOFTWARE	
PowerShield <sup>3</sup>	
PowerNetGuard	
ACCESSORIES	
NETMAN 204	
MULTICOM 302	
MULTICOM 352	
MULTICOM 372	
MULTICOM 384	
MULTICOM 411	
MULTI I/O	
MULTIPANEL	
PRODUCT ACCESSORIES	
Universal rails for installation	
in rack cabinets	
Parallel card*	

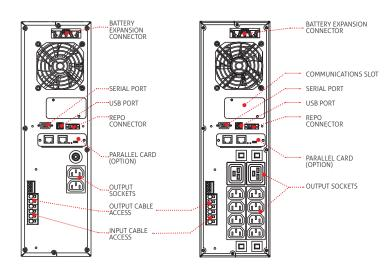
Distribution Box
\*not suitable for SDU 4000

### **DFTAILS**

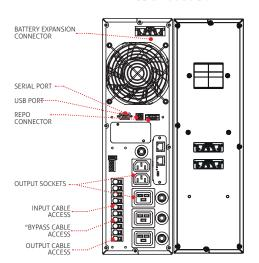
SDU 4000 SDU 5000



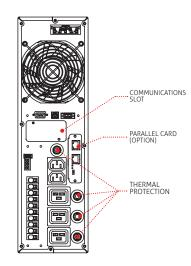




### SDU 8000 / SDU 8000 TM SDU 10000 / SDU 10000 TM SDU 10000 DI\*



### **SDU 10000 DI ER\***



\* DI = DUAL INPUT ER =EXTENDED RECHARGE

MODELS	SDU 4000	SDU 5000 SDU 5000 PDIST	SDU 6000 SDU 6000 PDIST	SDU 6000 ER	SDU 8000	SDU 10000	SDU 10000 DI	SDU 10000 DI ER	SDU 8000 TM	SDU 10000 TM		
INPUT												
Dual Input			r	าด			у	es	r	10		
Nominal voltage	220-230-240 Vac 380 - 400 - 41 (3W+N+PE 220 - 230 - 24 (1W+N+PE								N+PE) ) - 240 Vac			
Voltage tolerance	750  Vac + 70%									c ± 20% c ± 20%		
Minimum voltage	184 Vac 318 Vac / 184 Vac											
Nominal frequency	50/60 Hz ±5Hz											
Power factor	> 0.98											
Current distortion	≤5%											
BYPASS												
Voltage tolerance	180 - 264 Vac (selectable in Eco Mode or Smart Active Mode)											
Frequency tolerance	Selected frequency ±5% (selectable by user)											
Overload Times	< 110% continuous, 130% for 1 hour, 150% for 10 minutes, over 150% for 3 seconds											
OUTPUT												
Nominal power (VA)	4000	5000	6000	6000	8000	10000	10000	10000	8000	10000		
Active power (W)	3600	5000	6000	6000	8000	10000	10000	10000	8000	10000		
Nominal voltage	220-230-240 Vac selectable											
Voltage distortion	< 1% with linear load / < 3% with non-linear load											
Frequency	50/60 Hz selectable											
Static variation	1.5%											
Dynamic variation	≤ 5% in 20 ms											
Waveform	Sinusoidal											
Crest factor	3:1											
BATTERIES												
Type	VRLA AGM maintenance-free lead based											
Recharge time					4-6 l	nours						
OTHER FEATURES												
Net weight (kg)	38	45	46	20	19+53	20	+62	21	19+53	20+62		
Gross weight (kg)	43	53	54	28	83	g	93	25	83	93		
Dimensions (WxDxH) (mm)	131 x 640 x 448 tower 19" x 640 x 3U rack				2 x (131 x 640 x 448) tower - 2 x (19" x 640 x 3U) rack ER version (131 x 640 x 448) tower - (19" x 640 x 3U) rack							
Packaged dimensions (WxDxH) (mm)	780 x 555 x (270+15) 2 x (780 x 555 x 270) + H 15 ER version (780 x 555 x (270+15)											
Efficiency				up to 9	5% on line m	node, 98% e	co mode					
Protections	Overcurrent - short-circuit - overvoltage - undervoltage - temperature - excessive low battery											
Parallel Operation	no Optional Parallel Card											
Communications	USB / RS232 / slot for communications interface / REPO + Input contact											
Input Connection			,		Termin	al block						
Output sockets	Terminal block + 2 IEC 320 C19 + 2 IEC 320 C19 PDIST: Terminal block + 8 IEC 320 C13 + 1 IEC 320 C19 C13 + 2 IEC 320 C19							320 C13 + 3	3 IEC 320 C19			
Standards		EN	62040-1 EM	1C EN 62040	-2 Directives	2014/35/E	U - 2014/30/	/EU EN 6204	ı0-3			
Operating temperature	0 °C / +40 °C											
Relative humidity	< 95% non-condensing											
Colour	Black RAL 9005											
Noise level at 1 m (ECO Mode)		< 48 dBA										
Standard equipment provided	USB cable; handles kit											





riello@riello-ups.com